

An Efficient Way for Improving Search Engine Relevance

V.P Sai Suneetha

M.Tech Scholor, CSE Dept AITS, Tirupati, India Saividhyala1242@gmail.com

K. Chandra Babu

Assistant professor, CSE Dept AITS, Tirupati, India chandra.kb@gmail.com

Abstract: For a broad-topic and ambiguous query, different users may have different search goals when they submit it to a search engine. The inference and analysis of user search goals can be very useful in improving search engine relevance and user experience. In this paper, we propose a novel approach to infer user search goals by analyzing search engine query logs. First, we propose a framework to discover different user search goals for a query by clustering the proposed feedback sessions. Feedback sessions are constructed from user click-through logs and can efficiently reflect the information needs of users. Second, we propose a novel approach to generate pseudo- documents to better represent the feedback sessions for clustering. Finally, we propose a new criterion "Classified Average Precision (CAP)" to evaluate the performance of inferring user search goals. Experimental results are presented using user click-through logs from a commercial search engine to validate the effectiveness of our proposed methods.

Keywords: User search goals, feedback sessions, pseudo-documents, restructuring search results, classified average precision.

1. INTRODUCTION

In web search applications, queries are submitted to search engines to represent the information needs of users. However, sometimes queries may not exactly represent users' specific information needs since many ambiguous queries may cover a broad topic and different users may want to get information on different aspects when they submit the same query. For example, when the query "the sun" is submitted to a search engine, some users want to locate the homepage of a United Kingdom newspaper, while some others want to learn the natural knowledge of the sun, as shown in Fig. 1. Therefore, it is necessary and potential to capture different user search goals in information retrieval. We define user search goals as the information on different aspects of a query that user groups want to obtain. Information need is a user's particular desire to obtain information to satisfy his/her need. User search goals can be considered as the clusters of information needs for a query. The inference and analysis of user search goals can have a lot of advantages in improving search engine relevance and user experience. Some advantages are summarized as follows. First, we can restructure web search results [6], [18], [20] according to user search goals by grouping the search results with the same search goal; thus, users with different search goals can easily find what they want. Second, user search goals represented by some keywords can be utilized in query recommendation [2], [5], [7]; thus, the suggested queries can help users to form their queries more precisely. Third, the distributions of user search goals can also be useful in applications such as re-ranking web search results that contain different user search goals.

Due to its usefulness, many works about user search goals analysis have been investigated. They can be summarized into three classes: query classification, search result reorganization, and session boundary detection. In the first class, people attempt to infer user goals and intents by predefining some specific classes and performing query classification accordingly. Lee et al. [13] consider user goals as "Navigational" and "Informational" and categorize queries into these two classes. Li et al. [14] define query intents as "Product intent" and "Job intent" and they try to classify queries according to the defined intents. Other works focus on tagging queries with some predefined concepts to improve feature representation of queries [17]. However, since what users care about varies a lot for different queries, finding suitable predefined search goal classes is very difficult and impractical. In the second class, people try to reorganize search results. Wang and Zhai [18] learn interesting aspects of queries by analyzing the clicked URLs directly from user click-through logs to organize search results. However, this method has limitations since the number of different clicked URLs of a query may be small. Other works analyze the search results returned by the search engine when a query is submitted [6], [20]. Since user feedback is not considered, many noisy search results that are not clicked by any users may be analyzed as well. Therefore, this kind of methods cannot infer user search goals precisely. In the third class, people aim at detecting session boundaries. Jones and Klinkner [11] predict goal and mission boundaries to hierarchically segment query logs. However, their method only identifies whether a pair of queries belongs to the same goal or mission and does not care what the goal is in detail.




Fig1. The examples of the different user search goals and their distributions for the query "the sun" by our experiment

In this paper, we aim at discovering the number of diverse user search goals for a query and depicting each goal with some keywords automatically. We first propose a novel approach to infer user search goals for a query by clustering our proposed feedback sessions. The feedback session is defined as the series of both clicked and un-clicked URLs and ends with the last URL that was clicked in a session from user click-through logs. Then, we propose a novel optimization method to map feedback sessions to pseudo-documents which can efficiently reflect user information needs. At last, we cluster these pseudo documents to infer user search goals and depict them with some keywords. Since the evaluation of clustering is also an important problem, we also propose a novel evaluation criterion classified average precision (CAP) to evaluate the performance of the restructured web search results. We also demonstrate that the proposed evaluation criterion can help us to optimize the parameter in the clustering method when inferring user search goals. To sum up, our work has three major contributions as follows:

- We propose a framework to infer different user search goals for a query by clustering feedback sessions. We demonstrate that clustering feedback sessions is more efficient than clustering search results or clicked URLs directly. Moreover, the distributions of different user search goals can be obtained conveniently after feedback sessions are clustered.
- We propose a novel optimization method to combine the enriched URLs in a feedback session to form a pseudo-document, which can effectively reflect the information need of a user. Thus, we can tell what the user search goals are in detail.

• We propose a new criterion CAP to evaluate the performance of user search goal inference based on restructuring web search results. Thus, we can determine the number of user search goals for a query.

The rest of the paper is organized as follows: The framework of our approach is presented in Section 2. The proposed feedback sessions and their representation namely pseudo-documents are described in Section 3. ection 4 describes the proposed method to infer user search goals. The evaluation criterion CAP is proposed in Section 5. Section 6 shows the experimental results and analysis. Section 7 reviews several related works and Section 8 concludes the paper.

2. FRAMEWORK OF OUR APPROACH

Fig. 2 shows the framework of our approach. Our framework consists of two parts divided by the dashed line. In the upper part, all the feedback sessions of a query are first extracted from user click-through logs and mapped to pseudo-documents. Then, user search goals are inferred by clustering these pseudo-documents and depicted with some keywords. Since we do not know the exact number of user search goals in advance, several different values are tried and the optimal value will be determined by the feedback from the bottom part. In the bottom part, the original search results are restructured based on the user search goals inferred from the upper part. Then, we evaluate the performance of restructuring search results by our proposed evaluation criterion CAP. And the evaluation result will be used as the feedback to select the optimal number of user search goals in the upper part.

3. REPRESENTATIONS OF FEED BACK SESSIONS

In this section, we first describe the proposed feedback sessions and then we introduce the proposed pseudo documents to represent feedback sessions.

3.1. Feedback Sessions

Generally, a session for web search is a series of successive queries to satisfy a single information need and some clicked search results [11]. In this paper, we focus on inferring user search goals for a particular query. Therefore, the single session containing only one query is introduced, which distinguishes from the conventional session. Meanwhile, the feedback session in this paper is based on a single session, although it can be extended to the whole session. The proposed feedback session consists of both clicked and unclicked URLs and ends with the last URL that was clicked in a single session.

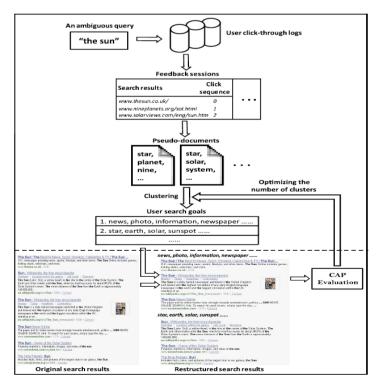


Fig2. The framework of our approach

V.P Sai Suneetha & K.Chandrababu

It is motivated that before the last click, all the URLs have been scanned and evaluated by users. Therefore, besides the clicked URLs, the unclicked ones before the last click should be a part of the user feedbacks. Fig. 3 shows an example of a feedback session and a single session. In Fig. 3, the left part lists 10 search results of the query "the sun" and the right part is a user's click sequence where "0" means "un clicked." The single session includes all the 10 URLs in Fig. 3, while the feedback session only includes the seven URLs in the rectangular box. The seven URLs consist of three clicked URLs and four unclicked URLs in this example. Generally speaking, since users will scan the URLs one by one from top to down, we can consider that besides the three clicked URLs, the four unclicked ones in the rectangular box have also been browsed and evaluated by the user and they should reasonably be a part of the user feedback. Inside the feedback session, the clicked URLs tell what users require and the unclicked URLs reflect what users do not care about. It should be noted that the unclicked URLs after the last clicked URL should not be included into the feedback sessions since it is not certain whether they were scanned or not, that besides the three clicked URLs, the four unclicked ones in the rectangular box have also been browsed and evaluated by the user and they should reasonably be a part of the user feedback. Inside the feedback session, the clicked URLs tell what users require and the unclicked URLs reflect what users do not care about. It should be noted that the unclicked URLs after the last clicked URL should not be included into the feedback sessions since it is not certain whether they were scanned or not.

Search results	click sequence
www.thesun.co.uk/	0
www.nineplanets.org/sol.html	1
www.solarviews.com/eng/sun.htm	2
en.wikipedia.org/wiki/sun	0
www.thesunmagazine.org/	0
www.space.com/sun/	0
en.wikipedia.org/wiki/the-sun-(newspaper)	3
imagine.gsfc.nasa.gov/docs/science/know-l1/sun.htm	ml 0
www.nasa.gov/worldbook/sun-worldbook.html	0
www.enchantedlearning.com/subjects/astronomy/subjec	<u>m/</u> 0

Fig3. A feedback session in a single session. "0" in click sequence means "unclicked." All the 10 URLs construct a single session. The URLs in the rectangular box construct a feedback session.

3.2. Map Feedback Sessions to Pseudo-Documents

Since feedback sessions vary a lot for different click-throughs and queries, it is unsuitable to directly use feedback sessions for inferring user search goals. Some representation method is needed to describe feedback sessions in a more efficient and coherent way. There can be many kinds of feature representations of feedback sessions. For example, Fig. 4 shows a popular binary vector method to represent a feedback session.

Same as Fig. 3, search results are the URLs returned by the search engine when the query "the sun" is submitted, and "0" represents "unclicked" in the click sequence. The binary vector [0110001] can be used to represent the feedback session, where "1" represents "clicked" and "0" represents "unclicked." However, since different feedback sessions have different numbers of URLs, the binary vectors of different feedback sessions may have different dimensions.

Moreover, binary vector representation is not informative enough to tell the contents of user search goals. Therefore, it is improper to use methods such as the binary vectors and new methods are needed to represent feedback sessions. For a query, users will usually have some vague keywords representing their interests in their minds. They use these keywords to determine whether a document can satisfy their needs. We name these keywords "goal texts" as shown in Fig. 5. However, although goal texts can reflect user information needs, they are latent and not expressed explicitly. Therefore,

we introduce pseudo-documents as surrogates to approximate goal texts. Thus, pseudo-documents can be used to infer user search goals. In this paper, we propose a novel way to map feedback sessions to pseudo-documents, as illustrated in Fig. 6. The

Search results	click sequence	Binary vector
www.thesun.co.uk/	0	0
www.nineplanets.org/sol.html	1	1
www.solarviews.com/eng/sun.htm	2	1
en.wikipedia.org/wiki/sun	0	0
www.thesunmagazine.org/	0	0
www.space.com/sun/	0	0
en.wikipedia.org/wiki/the-sun-(newspap	er) 3	1

Fig4. The binary vector representation of a feedback session




Fig5. Goal texts

For a query, different users will have different keywords in their minds. These keywords are vague and have no order. We name them "goal texts," which reflect user information needs. building of a pseudo-document includes two steps. They are described in the following:

3.2.1. Representing The URLs in the Feedback Session

In the first step, we first enrich the URLs with additional textual contents by extracting the titles and snippets of the returned URLs appearing in the feedback session. In this way, each URL in a feedback session is represented by a small text paragraph that consists of its title and snippet. Then, some textual processes are implemented to those text paragraphs, such as transforming all the letters to lowercases, stemming and removing stop words. Finally, each URL's title and snippet are represented by a Term Frequency-Inverse Document Frequency (TF-IDF) vector [1], respectively, as is

$$T_{u_i} = [t_{w1}, t_{w2}, \dots, t_{wn}]^T$$

$$S_{u_i} = [s_{w1}, s_{w2}, \dots, s_{wn}]^T$$
(1)

Where T_{ui} and Sui are the TF-IDF vectors of the URL's title and snippet, respectively. U_i means the i_{th} URL in the feedback session. And w_j (j = 1, 2, ..., n) is the jth term appearing in the enriched URLs. Here, a "term" is defined as a word or a number in the dictionary of document collections. T_{wj} and s_{wj} represent the TF-IDF value of the j_{th} term in the URL's title and snippet, respectively. Considering that URLs' titles and snippets have different significances, we represent the enriched URL by the weighted sum of T_{ui} and S_{ui} , namely

$$F_{u_i} = w_t T_{u_i} + w_s S_{u_i} = \left[f_{w_1}, f_{w_1}, \dots, f_{w_n} \right]^T$$
(2)

Where F_{ui} means the feature representation of the ith URL in the feedback session, and !t and !s are the weights of the titles and the snippets, respectively. We set ω_s to be 1 at first. Then, we stipulate that the titles should be more significant than the snippets. Therefore, the weight of the titles should be higher and we set !t to be 2 in this paper.

We also tried to set ω_t to be 1.5, the results were similar. Based on (2), the feature representation of the URLs in the feedback session can be obtained. It is worth noting that although T_{u_i} and Sui are TF-IDF features, F_{u_i} is not a TF-IDF feature. This is because the normalized TF feature is relative to the documents and therefore it cannot be aggregated across documents. In our case, each term of Fui (i.e., f_{w_i}) indicates the importance of a term in the i_{th} URL.

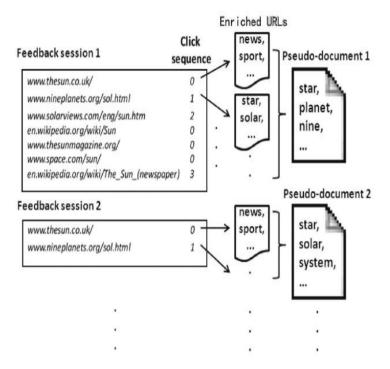


Fig6. Illustration for mapping feedback sessions to pseudo-documents

3.2.2. Forming Pseudo-Document Based on URL Representations

In order to obtain the feature representation of a feedback session, we propose an optimization method to combine both clicked and unclicked URLs in the feedback session. Let Ffs be the feature representation of a feedback session and ffsðwÞ be the value for the term w. Let $F_{ucm}(m = 1,2,...,m)$ and Fucll=1,2,...,L be the feature representations of the clicked and un clicked URLs in this feedback session, respectively. Let fucmðwÞ and ucl ðwÞ be the values for the term w in the vectors. We want to obtain such a Ffs that the sum of the distances between Ffs and each Fucm is minimized and the sum of the distances between Ffs and each Fucm is minimized the terms in the vectors are independent, we can perform optimization on each dimension independently, as shown in

$$F_{fs} = \left[f_{fs}(\omega_1), f_{fs}(\omega_2), f_{fs}(\omega_3), \dots, f_{fs}(\omega_n)\right]^T$$

$$f_{fs}(\omega) = \arg\min_{f_{fs}(\omega)} \left\{ \sum_M \left[f_{fs}(\omega) - f_{uc_m}(\omega)\right]^2 - \lambda \sum_L \left[f_{fs}(\omega) - f_{fs}(\omega)\right]^2 \right\}, f_{fs}(\omega) \in I_c$$
(3)

It is worth noting that people will also skip some URLs because they are too similar to the previous ones. In this situation, the "unclicked" URLs could wrongly reduce the weight of some terms in the pseudo-documents to some extent. However, our method can address this problem. Let us analyze the problem from three cases. Case 1 (the ideal case): one term appears in all the clicked URLs and does not appear in any unclicked ones. In this case, people skip because the unclicked URLs do not contain this important term. The weight of the term in the pseudo-document will be set to the highest value in Ic in (3). Case 2 (the general case): one term appears in both the clicked URLs and a subset of the unclicked ones. In this case, some unclicked URLs are skipped because they are irrelevant and some are skipped because of duplication.

An Efficient Way for Improving Search Engine Relevance

The weight of the term will be reduced to some extent; however, it will not be set to zero and it is still included in Ic according to (3). Therefore, skipping because of duplication does not affect too much in this case. Case 3 (the bad case): one term appears in both the clicked URLs and almost all the unclicked ones. In this case, people skip because of duplication. Ic could contain Ic and the weight of the term will be set to zero according to (4). However, when this case happens, both the clicked and the unclicked URLs are almost about one single subject and the term is no longer distinguishable. Therefore, even if people skip some unclicked URLs because of duplication, our method can still assign reasonable weight of the term in most cases.

4. INFERRING USER SEARCH GOALS BY CLUSTERING PSEUDO- DOCUMENTS

With the proposed pseudo-documents, we can infer user search goals. In this section, we will describe how to infer user search goals and depict them with some meaningful keywords. As in (3) and (4), each feedback session is represented by a pseudo-document and the feature representation of the pseudo-document is Ffs. The similarity between two pseudo-documents is computed as the cosine score of F_{fs_i} and F_{fs_i} , as follows

$$Sim_{i,j} = \cos(F_{fs_i}, F_{fs_i})$$

$$= \frac{F_{fs_i}, F_{fs_j}}{|F_{fs_i}||F_{fs_j}|}$$

$$(4)$$

And the distance between two feedback sessions is,

$$Dis_{i,j} = 1 - Sim_{i,j} \tag{5}$$

We cluster pseudo-documents by K-means clustering which is simple and effective. Since we do not know the exact number of user search goals for each query, we set K to be five different values (i.e., 1; 2; ...; 5) and perform clustering based on these five values, respectively. The optimal value will be determined through the evaluation criterion presented in Section 5. After clustering all the pseudo-documents, each cluster can be considered as one user search goal. The center point of a cluster is computed as the average of the vectors of all the pseudo-documents in the cluster, as shown

$$F_{centre_i} = \frac{\sum_{k=1}^{C_i} F_{fs_k}}{C_i}, (F_{fs_k} \subset cluster_i)$$
(6)

Where F_{centre_i} the ith cluster's center and C_i is is the number of the pseudo-documents in the i_{th} cluster. F_{centre_i} Is utilized to conclude the search goal of the i_{th} cluster. Finally, the terms with the highest values in the center points are used as the keywords to depict user search goals. Note that an additional advantage of using this key word based description is that the extracted keywords can also be utilized to form a more meaningful query in query recommendation and thus can represent user information needs more effectively.

A single session	click sequence	$\operatorname{\underline{rel}}(\mathbf{r})\frac{R_r}{r}$
www.thesun.co.uk/	0	0
www.nineplanets.org/sol.html	1	1/2
www.solarviews.com/eng/sun.htm	2	2/3
en.wikipedia.org/wiki/sun	0	0
www.thesunmagazine.org/	0	0
www.space.com/sun/	0	0
en.wikipedia.org/wiki/the-sun-(newspaper)	3	3/7
imagine.gsfc.nasa.gov/docs/science/know-11	/	
sun.html	0	0
www.nasa.gov/worldbook/sun-worldbook.t	<u>ntml</u> 4	4/9
	$AP = \frac{1}{4} \left(\frac{1}{2} + \frac{2}{3} \right)$	$+\frac{3}{7}+\frac{4}{9}=0.510$

Class 1	click sequence	$\underbrace{\operatorname{rel}}_{r}(\mathbf{r})\frac{R_{r}}{r}$
www.nineplanets.org/sol.html	1	1/1
www.solarviews.com/eng/sun.htm	2	2/2
en.wikipedia.org/wiki/sun	0	0
www.space.com/sun/	0	0
imagine.gsfc.nasa.gov/docs/science/know-l	1/	
sun.html	0	0
www.nasa.gov/worldbook/sun-worldbook.	<u>html</u> 4	3/6
	$VAP = \frac{1}{3} \left(\frac{1}{1} + \frac{1}{3} \right)$	$\left(\frac{2}{2} + \frac{3}{6}\right) = 0.833$
Class 2	click sequence	$\operatorname{rel}(\mathbf{r})\frac{R_r}{r}$
www.thesun.co.uk/	0	0
www.thesunmagazine.org/	0	0
en.wikipedia.org/wiki/the-sun-(newspaper)	3	1/3
	$\operatorname{Risk} = \frac{1+1+1}{c_4^2}$	^L = 0.5

(b)

Fig7. Illustration for the calculation of AP, VAP, and Risk

votes. For example, the VAP of the restructured search results in Fig. 7b is the AP of class 1, calculated by: $VAP = \frac{1}{3} \times (\frac{1}{1} + \frac{2}{2} + \frac{3}{6}) = 0.833$. If the numbers of the clicks in two classes are the same, we select the bigger AP as the VAP. Assume that one user has only one search goal, then ideally all the clicked URLs in a single session should belong to one class. And a good restructuring of search results should have higher VAP. However, VAP is still an unsatisfactory criterion. Considering an extreme case, if each URL in the click session is categorized into one class, VAP will always be the highest value namely 1 no matter whether users have so many search goals or not. Therefore, there should be a risk to avoid classifying search results into too many classes by error. We propose the risk as follows:

$$\operatorname{Risk} = \frac{\sum_{i,j=1}^{m} (i < j) d_{ij}}{c_m^2}$$
(7)

It calculates the normalized number of clicked URL pairs that are not in the same class, where m is the number of the clicked URLs. If the pair of the ith clicked URL and the jth clicked URL are not categorized into one class, d_{ij} will be 1; otherwise, it will be $0C_m^2 = \frac{m(m-1)}{2}$ is the total number of the clicked URL pairs. In the example of Fig. 7b, the lines connect the clicked URL pairs and the values of the line reflect whether the two URLs are in the same class or not. Then, the risk in Fig. 7b can be

calculated by: Risk =. $\frac{3}{6} = \frac{1}{2}$ Based on the above discussions, we can further extend VAP by introducing the above Risk and propose a new criterion "Classified AP," as shown below

$$CAP = VAP \times (1 - Risk)^{\gamma} \tag{8}$$

From (10), we can see that CAP selects the AP of the class that user is interested in (i.e., with the most clicks/votes) and takes the risk of wrong classification into account. And γ is used to adjust the influence of Risk on CAP, which can be learned from training data. Finally, we utilize CAP to evaluate the performance of restructuring search results. Considering another extreme case, if all the URLs in the search results are categorized into one class, Risk will always be the lowest namely 0; however, VAP could be very low. Generally, categorizing search results into less clusters will induce smaller Risk and bigger VAP, and more clusters will result in bigger Risk and smaller VAP. The proposed CAP depends on both of Risk and VAP.

5. EXPERIMENTAL RESULTS

In this section, we will show experiments of our proposed algorithm. The data set that we used is based on the click through logs from a commercial search engine collected over a period of two months, including totally 2,300 different queries, 2.5 million single sessions and 2.93 million clicks. On average, each query has 1,087 single sessions and 1,274 clicks. However, these queries are chosen randomly and they have totally different click numbers. Excluding those queries with less than five different clicked URLs, we still have 1,720 queries. Before using the data sets, some

Preprocesses are implemented to the click-through logs including enriching URLs and term processing. In our approach, we have two parameters to be fixed: K in K-means clustering and γ in (10). When clustering feedback sessions of a query, we try five different K(1,2,...,5) in K-means clustering. Then, we restructure the search results according to the inferred user search goals and evaluate the performance by CAP, respectively. At last, we select K with the highest CAP. Before computing CAP, we need to determine γ in (10).We select 20 queries and empirically decide the number of user search goals of these queries. Then, we cluster the feedback sessions and restructure the search results with inferred user search goals. We tune the parameter γ to make CAP the highest when K in K-means accord with what we expected for most queries. Based on the above process, the optimal γ is from 0.6 to 0.8 for the 20 queries. The mean and the variance of the optimal γ are 0.697 and 0.005, respectively. Thus, we set γ to be 0.7. Moreover, we use another 20 queries to compute CAP with the optimal γ (0.7) and the result shows that it is proper to set γ to be 0.7. In the following, we will first give intuitive results of discovering user goals to show that our approach can depict user search goals properly with some meaningful words. Then, we will give the comparison between our method and the other two methods in restructuring web search results.

5.1. Intuitive Results of Inferring User Search Goals

We infer user search goals for a query by clustering its feedback sessions. User search goals are represented by the center points of different clusters. Since each dimension of the feature vector of a center point indicates the importance of the corresponding term, we choose those keywords with the highest values in the feature vector to depict the content of one user search goal. Table 1 gives some examples of depicting user search goals with four keywords that have the highest values in those feature vectors. From these examples, we can get intuitive results of our search goal inference.

Taking the query "lamborghini" as an example, since CAP of the restructured search results is the highest when (k=3) there are totally three clusters (i.e., three lines) corresponding to "lamborghini" and each cluster is represented by four keywords. From the keywords "car, history, company, overview," we can find that this part of users are interested in the history of Lamborghini. From the keywords "new, auto, picture, vehicle," we can see that other users want to retrieve the pictures of new Lamborghini cars. From the keywords "club, oica, worldwide, Lamborghiniclub," we can find that the rest of the users are interested in a Lamborghini club. We can find that the inferred user search goals of the other queries are also meaningful. This confirms that our approach can infer user search goals properly and depict them with some keywords meaningfully.

5.2. Object Evaluation and Comparison

In this section, we will give the objective evaluation of our search goal inference method and the comparison with other two methods.

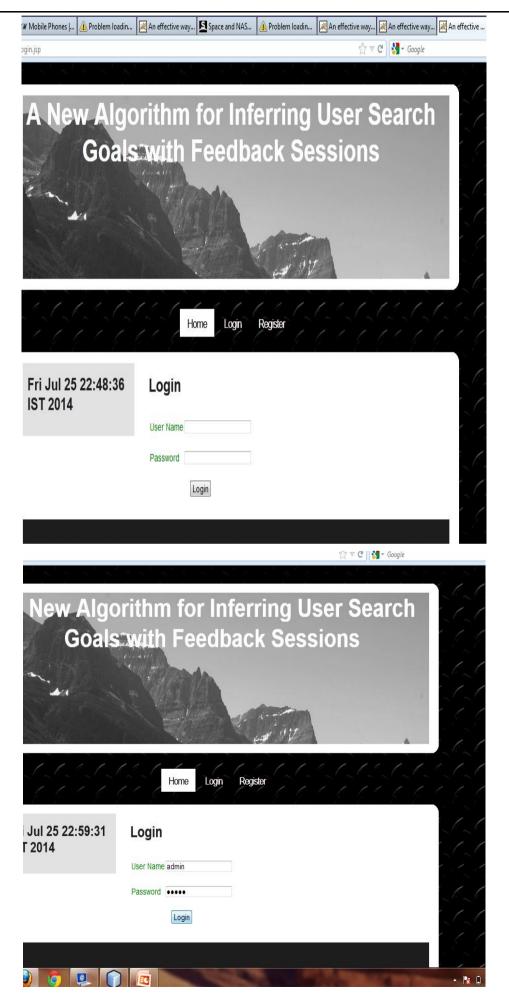
Query	Four keywords to depict user search goals	
Earth	Google, map, Wikipedia, planet	
	Planet, solar, system, nineplanet	
	Nasa, science, gov, nineplanet	
Graffiti	Art, wall writing, free game,	
	Yahoo, art, play	
India	Map, city, region, information travel,	
	Information, welcome, land	
Lamborghini	Car, history, company, overview	
	New, auto, picture, vehicle	
	Club,oica, worldwide, Lamborghiniclub	
Sex on the beach	Photo, vh1, gallery, cocktail	
	Recipe, vodka cocktail, drink	
	Demeter, fragrance, cocktail, perfume	
The sun	News, photo, information, newspaper	
	Star, earth, solar, sunspot	

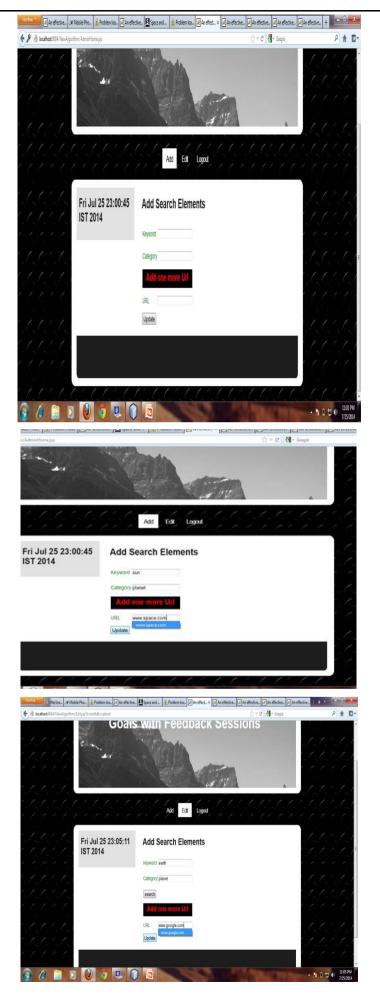
	Table1. Abstracted Keyw	ords Used to Depict	User Search Goals for	r Some Ambiguous Queries
--	-------------------------	---------------------	-----------------------	--------------------------

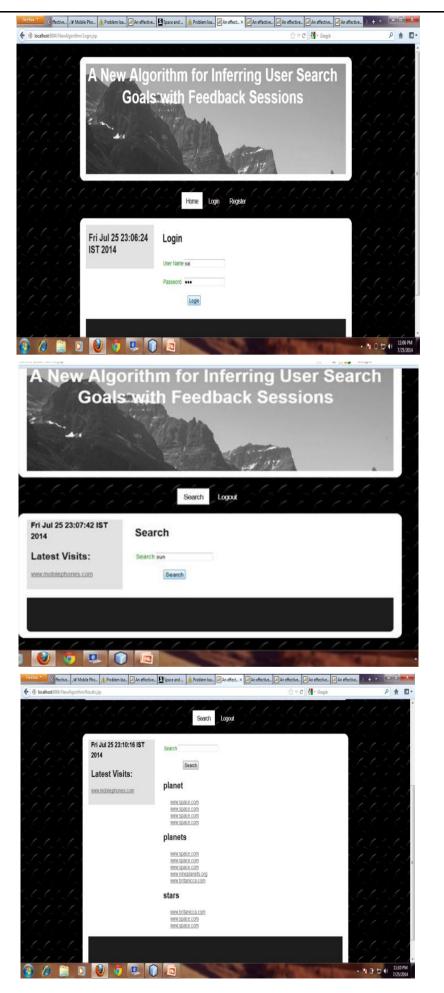
Three methods are compared. They are described as follows:

- Our proposed method clusters feedback sessions to infer user search goals. Method I clusters the top 100 search results to infer user search goals [6], [20]. First, we program to automatically submit the queries to the search engine again and crawl the top 100 search results including their titles and snippets for each query. Then, each search result is mapped to a feature vector according to (1) and (2). Finally, we cluster these 100 search results of a query to infer user search goals by K-means clustering and select the optimal K based on CAP criterion.
- Method II clusters different clicked URLs directly [18]. In user click-through logs, a query has a lot of different single sessions; however, the different clicked URLs may be few. First, we select these different clicked URLs for a query from user clickthrough logs and enrich them with there titles and snippets as we do in our method. Then, each clicked URL is mapped to a feature vector according to (1) and (2). Finally, we cluster these different clicked URLs directly to infer user search goals as we do in our method and Method I. In order to demonstrate that when inferring user search goals, clustering our proposed feedback sessions are more efficient than clustering search results and clicked URLs directly, we use the same framework and clustering method. The only difference is that the samples these three methods cluster are different.









Fredex * C ffective /# Mobile Pha () Problem Ios ()	An effective. 🖸 Space and 👔 Poster Ion. 🖉 An effective. O's space an. * 🛛 An effective. O's effective.
SPACE	f 🎔 in 8+ search Space con 🔎
SPACE	
TRENDING: Stywatching Guide I	if Space Webcasts J Mars Rover Curroutly J Solar Flants, I Space Robos J Space Webcast I Telescopes for Beginners
see all latest headlines ►	
	1 1 1 1 1 1 1 1 1 1 1 1 1 1 1 1 1 1 1
Image of the [SUBSCRIBE TO SPACE COM
www.space.com/34-image-day.html	enter email here
👔 🖉 🗎 🖉 🦉	- N 9 17 (1) 1004
tive way for improving search e +	: 한 번 전 🛛 🛃 - Googie
	N. Martin
and the second second	est alt
	Home Logn Register
Sat Jul 26 07:48:24 IST 2014	Login
	User Name: sai Password: •••
1	Re Password: •••
	Email: hyala1242@gnail.com
	Phone: 7569454555
re way for improving search e	
/e way for improving search e + ewAlgorithm/Register.jsp?m=Register successfully	∰ ⊽ C] Socie
- An -	
	Home Login Register
Sat Jul 26	Login
07:50:20 IST 2014	Login
	Register successfully
	User Name:
	Password:
	Re Password:
	Phone:
	Register

Some data reorganization is performed to the data set. The performance evaluation and comparison are based on the restructuring web search results.

5.3. Analyze the Advantages of Clustering Feedback Sessions

In this section, we will give some intuitive explanation showing why clustering feedback sessions namely pseudo documents are better than the other two methods when inferring user search goals.

With the introduction of feedback sessions, we will have a lot of advantages. Some advantages are summarized as follows:

1) Feedback sessions can be considered as a process of re-sampling. If we view the original URLs in the search results as original samples, then feedback sessions can be viewed as the "processed" or "re-sampled" samples which differ from the original samples and reflect user information needs. Without re-sampling, there could be many noisy URLs in the search results, which are seldom clicked by users. If we cluster the search results with these noisy ones, the performance of clustering will degrade greatly. However, feedback sessions actually "resample" the URLs and exclude those noisy ones. Therefore, our method is much better than Method I. Furthermore, the re-sampling by feedback sessions brings the information of user goal distribution to the new samples. For instance, most URLs in the search results of the query "the sun" are about the sun in nature while most feedback sessions are about the newspaper. Therefore, the introduction of feedback sessions provides a more reasonable way for clustering.

2) Feedback session is also a meaningful combination of several URLs. Therefore, it can reflect user information need more precisely and there are plenty of feedback sessions to be analyzed. For example, in Fig. the solid points represent the clicked URLs mapped into a 2D space and we suppose that users have two search goals: the star points belong to one goal and the circle points belong to the other goal. The large ellipse in Fig. represents a feedback session which is the combination of several clicked URLs. (In order to clarify the problem, we consider that feedback sessions only consist of click URLs here. However, if un clicked URLs are taken into account to construct feedback sessions, they will contain more information and be more efficient to be clustered.) Since the number of the different clicked URLs may be small, if we perform clustering directly on the points, it is very difficult to segment them precisely, as shown in Fig. 11a. However, supposing that most users have only one search goal, it is much easier to segment the ellipses in Fig. 11b. From another point of view, feedback sessions can also be viewed as a pre clustering of the clicked URLs for a more efficient clustering. Moreover, the number of the combinations of the clicked URLs can be much larger than the one of the clicked URLs themselves. Therefore, our method is better than Method II.

6. CONCLUSION

In this paper, a novel approach has been proposed to infer user search goals for a query by clustering its feedback sessions represented by pseudo-documents. First, we introduce feedback sessions to be analyzed to infer user search goals rather than search results or clicked URLs. Both the clicked URLs and the unclicked ones before the last click are considered as user implicit feedbacks and taken into account to construct feedback sessions. Therefore, feedback sessions can reflect user information needs more efficiently. Second, we map feedback sessions to pseudodocuments to approximate goal texts in user minds. The pseudo-documents can enrich the URLs with additional textual contents including the titles and snippets. Based on these pseudo-documents, user search goals can then be discovered and depicted with some keywords. Finally, a new criterion CAP is formulated to evaluate the performance of user search goal inference. Experimental results on user click-through logs from a commercial search engine demonstrate the effectiveness of our proposed methods. The complexity of our approach is low and our approach can be used in reality easily. For each query, the running time depends on the number of feedback sessions. However, the dimension of Ffs in (3) and (5) is not very high. Therefore, the running time is usually short. In reality, our approach can discover user search goals for some popular queries offline at first. Then, when users submit one of the queries, the search engine can return the results that are categorized into different groups according to user search goals online. Thus, users can find what they want conveniently.

REFERENCES

[1] R. Baeza-Yates and B. Ribeiro-Neto, Modern Information Retrieval. Acm Press, 1999. 512 Ieee Transactions On Knowledge And Data Engineering, Vol. 25, No. 3, March 2013 Fig. 11. Clustering of the Clicked URLs and Feedback sessions, where points represent clicked URLs, ellipses represent feedback sessions, and lines represent class boundaries. Supposing that the clicked URLs have two classes, the points in the left figure are hard to be segmented directly, while the ellipses in the right figure are easier to be segmented.

- [2] R. Baeza-Yates, C. Hurtado, and M. Mendoza, "Query Recommendation Using Query Logs in Search Engines," Proc. Int'l Conf. Current Trends in Database Technology (EDBT '04), pp. 588-596, 2004.
- [3] D. Beeferman and A. Berger, "Agglomerative Clustering of a Search Engine Query Log," Proc. Sixth ACM SIGKDD Int'l Conf. Knowledge Discovery and Data Mining (SIGKDD '00), pp. 407-416, 2000.
- [4] S. Beitzel, E. Jensen, A. Chowdhury, and O. Frieder, "Varying Approaches to Topical Web Query Classification," Proc. 30th Ann. Int'l ACM SIGIR Conf. Research and Development (SIGIR '07), pp. 783-784, 2007.
- [5] H. Cao, D. Jiang, J. Pei, Q. He, Z. Liao, E. Chen, and H. Li, "Context-Aware Query Suggestion by Mining Click-Through," Proc. 14th ACM SIGKDD Int'l Conf. Knowledge Discovery and Data Mining (SIGKDD '08), pp. 875-883, 2008.
- [6] H. Chen and S. Dumais, "Bringing Order to the Web: Automatically Categorizing Search Results," Proc. SIGCHI Conf. Human Factors in Computing Systems (SIGCHI '00), pp. 145-152, 2000.
- [7] C.-K Huang, L.-F Chien, and Y.-J Oyang, "Relevant Term Suggestion in Interactive Web Search Based on Contextual Information in Query Session Logs," J. Am. Soc. for Information Science and Technology, vol. 54, no. 7, pp. 638-649, 2003.
- [8] T. Joachims, "Evaluating Retrieval Performance Using Clickthrough Data," Text Mining, J. Franke, G. Nakhaeizadeh, and I. Renz, eds., pp. 79-96, Physica/Springer Verlag, 2003.
- [9] T. Joachims, "Optimizing Search Engines Using Clickthrough Data," Proc. Eighth ACM SIGKDD Int'l Conf. Knowledge Discovery and Data Mining (SIGKDD '02), pp. 133-142, 2002.
- [10] T. Joachims, L. Granka, B. Pang, H. Hembrooke, and G. Gay, "Accurately Interpreting Clickthrough Data as Implicit Feedback," Proc. 28th Ann. Int'l ACM SIGIR Conf. Research and Development in Information Retrieval (SIGIR '05), pp. 154-161, 2005.
- [11] R. Jones and K.L. Klinkner, "Beyond the Session Timeout: Automatic Hierarchical Segmentation of Search Topics in Query Logs," Proc. 17th ACM Conf. Information and Knowledge Management (CIKM '08), pp. 699-708, 2008.
- [12] R. Jones, B. Rey, O. Madani, and W. Greiner, "Generating Query Substitutions," Proc. 15th Int'l Conf. World Wide Web (WWW '06), pp. 387-396, 2006.
- [13] U. Lee, Z. Liu, and J. Cho, "Automatic Identification of User Goals in Web Search," Proc. 14th Int'l Conf. World Wide Web (WWW '05), pp. 391-400, 2005.