International Journal of Emerging Engineering Research and Technology Volume 3, Issue 12, December 2015, PP 26-31 ISSN 2349-4395 (Print) & ISSN 2349-4409 (Online)

Triple-Fault Tolerant Architecture Design for Ripple Carry Adder

Muvvala Naga Mounika¹, Santhosh Kumar Peketi²

¹Department of ECE, Vasireddy Venkatadri Institute of Technology, Guntur, India (PG Scholar) ²Department of ECE, Vasireddy Venkatadri Institute of Technology, Guntur, India (Assistant Professor)

ABSTRACT

In this project we consider double fault cases and show how a system can reconfigure from an error causing two faults at maximum. A system must be fault tolerant to decrease the failure rate and increase the reliability of it. Multiple faults can affect a system simultaneously and there is a trade-off between area overhead and number of faults tolerated. This paper presents fault tolerant architecture design for a ripple carry adder and a conditional sum adder as fast adder assuming single double and triple faults. The philosophy can be generalized for any other system which has structural regularity within it.

Keywords: fault tolerant, Ripple carry adder, Test pattern generation.

INTRODUCTION

Fault tolerance is the property that enables a system to continue operating properly in the event of the failure of (or one or more faults within) some of its components. If its operating quality decreases at all, the decrease is proportional to the severity of the failure, as compared to a naively designed system in which even a small failure can cause total breakdown. Fault tolerance is particularly sought after in high-availability or systems. A fault-tolerant design enables a system to continue its intended operation, possibly at a reduced level, rather than failing completely, when some part of the system fails. The term is most commonly used to describe computer systems designed to continue more or less fully operational with, perhaps, a reduction in throughput or an increase in response in the event of some partial failure. That is, the system as a whole is not stopped due to problems either in the hardware or the software. An example in another field is a motor vehicle designed so it will continue to be drivable if one of the tires is punctured. A structure is able to retain its integrity in the presence of damage due to causes such as fatigue, corrosion, manufacturing flaws, or impact. Within the scope of an individual system, fault tolerance can be achieved by anticipating exceptional conditions and building the system to cope with them, and, in general, aiming for self-stabilization so that the system converges towards an error-free state. However, if the consequences of a system failure are catastrophic, or the cost of making it sufficiently reliable is very high, a better solution may be to use some form of duplication. In any case, if the consequence of a system failure is so catastrophic, the system must be able to use reversion to fall back to a safe mode. This is similar to roll-back recovery but can be a human action if humans are present in the loop. Fault tolerance is defined as the ability to continue operating after the failure of a given system component. To be fault tolerant, a system must have one or more redundant components that can take over the function when the primary component fails. In addition, the system must have both a means of Detecting failures in the components and a means of transferring to working components after a failure has been detected. Fault-tolerant system configurations are used extensively in processes where the system must remain on-line in the event of component failure. Although applications are widespread, industrial processes,

*Address for correspondence:

vamshireddy.jakkidi@vedic-vlsi.in

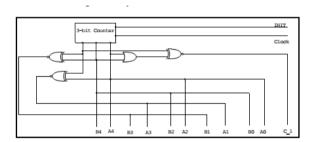
aerospace vehicles, and ground transportation are especially noteworthy. The need for optimization in the design of these systems is apparent when one thinks of the complexity of modern spacecraft. The high costs associated with their fabrication and launch dictate that any design proposal be assured a very high probability of success at the lowest possible system cost. Reliability and availability have become increasingly important in today's computer dependent world. In many applications where computers are used, outages or malfunction can be expensive, or even disastrous. Just imagine the computer system in a nuclear plant malfunctioning. Or the computer systems in a space shuttle booting just when the shuttle is about to land These are the more exotic examples. More close to everyday life are the telecommunications switching systems and the bank transaction systems. To achieve the needed reliability and availability, we need fault-tolerant computers. They have the ability to tolerate faults by detecting failures, and isolate defect modules so that the rest of the system can operate correctly. Reliability techniques have also become of increasing interest to general-purpose computer systems. Four trends contribute to this: The first is that computers now have to operate in harsher environments. Earlier, computers operated in clean computer rooms, with stable climate and clean air. Now the computers have moved out to industrial environments, with temperatures over a wide range, dust, humidity and unstable power supply. All these factors alone could make a computer fail. Second, the users have changed. Earlier, computer operators were trained personnel. Now, with an increasing number of users, the typical user knows less about proper operation of the system. The consequence is that computers have to be able to tolerate more. Third, the service costs increases relative to hardware costs. Earlier the average machine was a very expensive, big monster. At that time, it was common with one or several dedicated operators to keep the system up and running. Today, a computer is cheap, and the user has the job of being the "operator". The user can not afford frequent calls for field service. The fourth and last trend is larger systems. As systems become larger, there are more components that can fail. This means, to keep the reliability at an acceptable level, designs have to tolerate faults resulting from component failures. So, what can cause outages of equipment, making fault-tolerance techniques necessary? We can split them into outages caused by:

- Environment: This is facilities failures, e.g. dust, fire in the machine room, problems with the cooling, Earthquakes or sabotage.
- Operations: Procedures and activities of normal system administration, system configuration and system operation. This can be installation of a new operating system (requires booting of the machine), or installation of new application programs (which requires exit and restart of programs in use).
- Maintenance: This does not include software maintenance, but could be hardware upgrading.
- Hardware: Hardware device faults.
- Software: Faults in the software.
- Process: Outages due to something else, e.g. a strike.

SINGLE FAULT MODEL

Adder is absolutely essential block in any digital architecture. Among different types of adders ripple carry adder (RCA) is most popular in different type of computing machines because it is simple in structure and easy to implement. It has also high throughput for bit level pipelining. We have taken a 4-bit RCA to make itself reconfigurable. We will also discuss how the same approach can be applied to any system, which can be divided into some identical modules, to make the system fault tolerant. The fault tolerant designs are also cascadable to increase the number of input bits Making a system module wise self-reconfigurable is more cost effective and hardware efficient rather than trying to

make the whole system fault tolerant at a time. We will also elaborate how the approach to design a self reconfigurable 4-bit RCA can be applied to design any fault tolerant module. The problem of fault detection. He assumed that all possible cell inputs must be applied to each cell in order to test it completely and that a fault in a cell may affect the cell outputs in any arbitrary manner. These are known as general fault assumptions. In general, the number of tests required to test a one-dimensional ILA of p cells is dependent on p and is at most pmn (n 1), where m is the number of columns and n is the number of rows of the cell flow table. Required test patterns are independent of the size of the ILA. Cheng and Patel have shown that a RCA composed of several full adder (FA) cells can be completely tested by a minimum test set of size eight independent of the number of cells in the RCA under single faulty cell assumption. But there is no provision to detect and eliminate the error. Their work cannot take care of bridging faults. We have modified the circuitry to make each intermediate FA controllable and observable to improve the testability. Our design can tolerate bridging faults also until it affects two FAs at a time for the single fault tolerant design. The size of eight is minimum since eight test vectors are necessary to exhaustively test just one cell. This concept can also be generalized to design any x-bit self reconfigurable Fault Tolerant Adder (x = any positive integer). A simple four bit Adder module is shown in figure 1 with its all data inputs and outputs. For checking stuck-at-faults at any of the input or output of figure 1, only six test patterns suffice. A Simple 4-bit Adder But instead of error at any of the input or output lines, one of the FAs may be faulty itself; i.e., there may be some stuck open or bridging faults or so inside the FA or some transistors in that FA may be faulty. The test Patterns for stuck-at-faults only do not consider these cases. To check for such cases, each FA should be tested exhaustively.



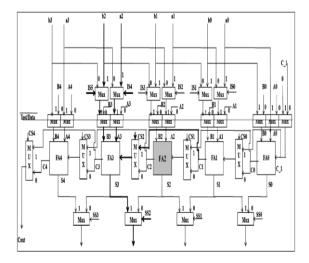
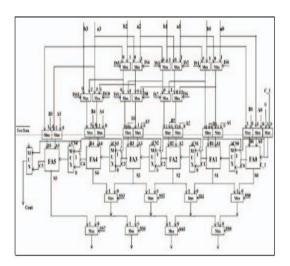


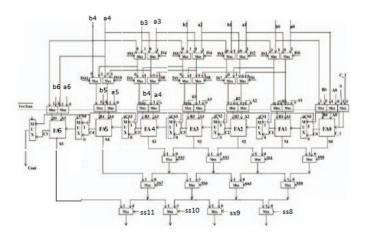
Table I shows that only eight test patterns suffice this requirement, i.e. all 4 FAs are tested exhaustively to check for any fault in it. Even the same pattern can be replicated to test any x-bit adder (x = any positive integer) and only eight test patterns will suffice for all such cases. So, to make the Adder structure fault tolerant, we shall test each FA with all possible input patterns and check whether

we get the desired output or not. If not, the Adder block must be faulty! Now, instead of replacing the faulty 4 bit adder completely, we will use the Dynamic Recovery concept to make the adder module fault tolerant itself. Here we will use one spare FA and if any of the working FA is found to be faulty, then the spare one will start working bypassing the faulty one so that the system can work properly. One redundant FA is used along with the four operating FAs to incorporate dynamic recovery feature in the system. If any one of the first four FAs is found to be faulty or its input or output is at some faults, then the system will bypass the inputs and outputs of the corresponding faulty FA to the next FA and the spare one will be activated automatically. To use same carry input to all the FAs, we select the multiplexers (mux) select input CSi as '1'. But if carry input to this FA is at some stuck-at-fault, it will be propagated to the carry input of the next FA giving an overall erroneous output! It now seems that a large number of test vectors are required to test each FA exhaustively as we cannot control the carry inputs of the intermediate FAs due to their direct dependence on output carry of the immediately preceding FAs. But we designed the truth table (Table I), where it shows that only eight patterns still suffice to test each FA exhaustively. Generated carry output at any stage works as carry input to the next stage. The truth table shows test input pattern for five FAs. Even the same pattern can be replicated to test any x-bit adder (x = any positive integer) and hence only eight test patterns will suffice for testing the x-bit adder

DOUBLE FAULT MODEL

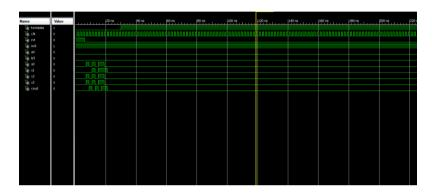


TRIPLE FAULT MODEL



Adder is absolutely essential block in any digital architecture. Among different types of adders ripple carry adder (RCA) is most popular in different type of computing machines because it is simple in structure and easy to implement. It has also high throughput for bit level pipelining. We have taken a 4-bit RCA to make itself reconfigurable. We will also discuss how the same approach can be applied to any system, which can be divided into some identical modules, to make the system fault tolerant Here also each FA is tested as previous and size of test vector is eight (table I). The test pattern are generated by the same circuitry shown in figure 2 and new input lines A6 and B6 can be taken directly from the lines generating A1 and B1 respectively. A similar approach proposed for single fault case can also be applied to generate required MUX select lines.

SIMULATION WAVEFORMS



CONCLUSION

In this paper, we have presented fault tolerant adder design assuming single and double, triple fault models. In case of RCA, we have designed a 4-bit fault tolerant RCA using one redundant FA, two redundant FA and three redundant FA are designed

REFERENCES

- [1] Y Sato, S. Kajihara, Y. Miura, T.Yoneda, S. Ohtake, I Inoue, H.Fujiwara, "circuit failure prediction mechanism (DART) for high field reliability," IEEE 8th International Conference on ASICON '09, pp. 581-584, Oct. 2009.
- [2] B. A. Prasad, and F. G. Gray, "Multiple fault detection in arrays of combinational cells," IEEE Transactionson Computers, vol. 100, no. 8, pp. 794-802, 1975.
- [3] Francisco J. O. Dias, "Truth-table verification of an iterative logic array." IEEE Transactions on Computers, vol. 100, no. 6, pp. 605-613,1976.
- [4] S.-K. Lu, J.-C. Wang and C.-W. Wu, "C-testable design techniques for iterative logic arrays," IEEE Transaction on VLSI Systems, vol. 3, no. 1,pp. 146–152, Mar. 1995,.
- [5] W.-T. Cheng and J. H. Patel, "A minimum test set for multiple fault detection in ripple carry adders," IEEE Transaction on Computers, vol. 36, no.7, pp. 891-895, July 1987,.
- [6] A. Mukherjee; A. S. Dhar, "Design of a Self-Reconfigurable Adder for Fault-Tolerant VLSI Architecture," 2012 International Symposium on Electronic System Design (ISED), pp. 92-96, Dec. 2012.
- [7] J. Sklansky, "Conditional-sum addition logic," IRE Transactions on Electronic Computers, vol. 2, pp. 226-231, 1960.
- [8] A. Mukherjee, A. S. Dhar, "Design of a Fault-Tolerant Conditional Sum Adder", H. Rahaman et al. (Eds.): VDAT 2012, Springer LNCS 7373, pp. 217–222, 2012

AUTHORS' BIOGRAPHY



Muvvala Naga Mounika received the B.Tech. degree in electronics and communication engineering in St.mary's Womens Engineering college, Budampadu, Guntur Affiliated by Jawaharlal Nehru Technological University Kakinada in 2013 and Pursuing M.tech. Degree in VLSI and Embedded Systems in Vasi Reddy Venkatadri Institute Of Technology, Nambur, Guntur Affiliated by Jawaharlal Nehru Technological University Kakinada .Area of interest: VLSI and Embedded Systems



Santhosh Kumar Peketi received B.Tech degree in Electronics and Communication Engineering in Nalanda Institute of Engineering and Technology, Sattenapalli Affiliated to Jawaharlal Nehru Technological University, Kakinada in 2009 and M.Tech Degree in Embedded Systems in Ramappa Engineering College, Warangal Affiliated to Jawaharlal Nehru Technological University Hyderabad in 2011.